

# YMC Pilot<sup>PLUS</sup>

## The New Standard For Pilot Scale Applications







Biocompatible Easy Handling Fast Packing

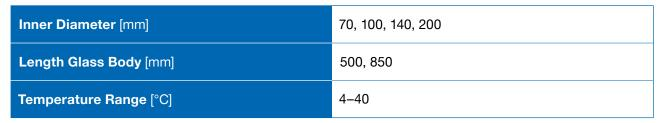
www.ymc.eu

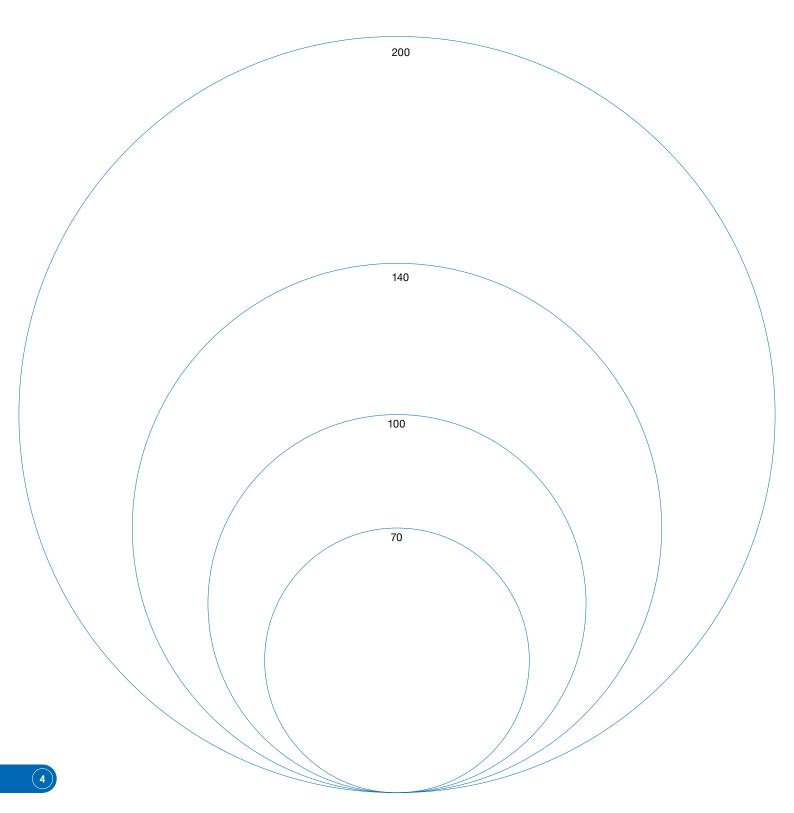


### Contents

Product Range	
YMC Pilot <sup>PLUS</sup> – The New Standard	
YMC Pilot <sup>PLUS</sup> – Your Benefits	6
Safe and Easy Handling	
Fast Slurry Transfer	7
The Innovative Drain Function for Bubble-Free Piston Insertion	8
Easy Piston Adjustment	9
Unique Sealing Principle	
Removable Column Body	
Reliable Column Locking	
Technical Information	
Technical Information: 70 mm ID	
Technical Information: 100 mm ID	14
Technical Information: 140 mm ID	
Technical Information: 200 mm ID	
Ordering Guide Column	
Ordering Guide Column Stand	
Chemical Resistance	
Laboratory Services	
Training and Seminars	
Also of Interest	
Questionnaire	

## **Product Range**





## YMC Pilot<sup>PLUS</sup> – The New Standard

**YMC Pilot<sup>PLUS</sup>** is the new standard for your pilot scale applications. It is completely biocompatible and characterised by safe and easy handling.

Packing, operating and unpacking the column is a smooth procedure due to a number of significant advantages.



### **YMC Pilot<sup>PLUS</sup> – Your Benefits**





#### **Safe and Easy Handling**

- Piston insertion without air bubbles
- Safe and simple unpacking
- Fast slurry transfer

#### **Easy Piston Adjustment**

- Inclined glass body surface
- Easily sliding gasket
- Optimised flow distribution



### **Unique Sealing Principle**

- Extremely small dead areas
- Tool-free frit removal
- Combined sealing and frit fixation



### **Removable Column Body**

- Locking bolts for fast removal
- Handles for simplified transportation
- Easy unpacking in upside-down position

### **Safe and Easy Handling**

Pilot columns are most frequently packed by means of slurry packing methods. In this case, where the gel is suspended in the eluent, it is very important to initiate the packing process as quickly as possible. Therefore, the following steps need to be performed without delays.

- 1. The gel needs to be transferred quickly into the column body without introduction of air.
- 2. The piston needs to be inserted without delay, as the packing pressure needs to be applied as soon as possible.

But column packing procedures face hurdles. During the slurry filling introduction of excessive air bubbles needs to be avoided. Therefore, filling has to be done carefully and slowly, but with minimum delay. Most pilot columns do not include a handy device for slurry transfer making filling time consuming and bead sed-imentation difficult to avoid.

### **Fast Slurry Transfer**

#### Rapid, bubble-free slurry transfer with the handy infilling assistance tool!

The infilling assistance is available in all column IDs for perfect fit.



With no metal present, YMC Pilot<sup>PLUS</sup> is the perfect match for BioLC applications.



Biomolecules such as peptides, proteins, antibodies and oligonucleotides have complex 3D structures, which can be distorted by metal ions.



### The Innovative Drain Function for Bubble-Free Piston Insertion

Most pilot columns require insertion of the piston vertical to the column, which causes trapped air between the frit and solvent surface. This air needs to be removed before the packing process can continue resulting in uncontrolled sedimentation progresses. A thick gel layer at the column base and a lower density in the upper column body appear. This leads to a non-homogenous columnbed which results in a lower performance.


Consequently, the overall process costs increase due to inferior chromatographic results; or even worse in consecutive packing steps with respective loss of precious time.

Through an inclined surface at the glass body and the drain function, the piston can easily be inserted into the eluent. Excessive solvent easily flows off through the drain function.



Bubble-free piston insertion due to the smart drain function – smooth packing process, guaranteeing a well packed column for great chromatographic performance!

### **Easy Piston Adjustment**



When the piston is inserted, the gasket seals permanently. This way, dead volumes are reduced to a minimum! Due to the unique construction, the gasket slides easily up and down the column.



Instructions on the piston clearly indicate how to adjust the piston.



### **Unique Sealing Principle**

The unique sealing principle combines sealing and frit fixation. This makes the frit and gasket removal very easy and tool-free! This is important as these two spare parts need to be inspected every time the column is packed.

Due to the special frit construction, the flow path is optimised and the sample is distributed evenly on the column bed. That provides improved chromatographic results.



The piston fixation is done with star screws – no tools are required!

#### **Removable Column Body**



### **Removable Column Body**

The key for fast unpacking is the removable YMC Pilot<sup>PLUS</sup> column body. It can be swiftly unlocked using the three locking bolts.

Turned into upside-down position, the unpacking step is clean and quickly performed.

### **Reliable Column Locking**

The removable column body is tightened and untightened using the three handy locking bolts.





#### Every column is equipped with 4 handles for:

- safe transportation
- easy lifting of column body out of the column stand
- simple unpacking in upside-down position
- safe movement with a wheeled version column stand



#### The column stand is available in two versions:

- 1. Levelled version for in-process operation
- 2. Wheeled version for transportation and storage



### **Technical Information: 70 mm ID**

	Length Glass Body	
	500 mm	850 mm
Bed Length [mm]	100-450 <sup>1</sup>	250-800 <sup>1</sup>
Column Volume [L]	0.4–1.7	1.0–3.0
Pressure Limit [bar]	16	16
Temperature Range [°C]	4–40	4–40
Total Weight [kg]	19	23
Weight Adjustable End Piece [kg]	3.2	3.7
Footprint [mm]	620	620
Maximum Column Height [mm]	1,700	2,250

<sup>1</sup>depending on packing material and packing method

### **Compatible LC modes:**



### **Technical Information: 100 mm ID**

	Length Glass Body	
	500 mm	850 mm
Bed Length [mm]	100-450 <sup>1</sup>	250-800 <sup>1</sup>
Column Volume [L]	0.8–3.5	2.0-6.2
Pressure Limit [bar]	10	10
Temperature Range [°C]	4–40	4–40
Total Weight [kg]	20	24
Weight Adjustable End Piece [kg]	3.5	4.0
Footprint [mm]	620	620
Maximum Column Height [mm]	1,700	2,250

<sup>1</sup>depending on packing material and packing method

#### **Compatible LC modes:**



### **Technical Information: 140 mm ID**

	Length Glass Body	
	500 mm	850 mm
Bed Length [mm]	100-450 <sup>1</sup>	250-800 <sup>1</sup>
Column Volume [L]	1.5–6.9	3.8–12.3
Pressure Limit [bar]	7	7
Temperature Range [°C]	4–40	4–40
Total Weight [kg]	37	45
Weight Adjustable End Piece [kg]	7.3	7.8
Footprint [mm]	750	750
Maximum Column Height [mm]	1,750	2,300

<sup>1</sup>depending on packing material and packing method

#### **Compatible LC modes:**



### Technical Information: 200 mm ID

	Length Glass Body	
	500 mm	850 mm
Bed Length [mm]	100-450 <sup>1</sup>	250-800 <sup>1</sup>
Column Volume [L]	3.1–14.1	7.8–25.1
Pressure Limit [bar]	5	5
Temperature Range [°C]	4–40	4–40
Total Weight [kg]	38	47
Weight Adjustable End Piece [kg]	8.0	8.6
Footprint [mm]	750	750
Maximum Column Height [mm]	1,750	2,300

<sup>1</sup>depending on packing material and packing method

#### **Compatible LC modes:**

### Ordering Guide Column

#### Column (Column body and adjustable end piece)

Product Code	Description
PPL70/500PE10	Inner diameter: 70mm Column Body Length: 500mm Frits: Polyethylene 10 μm
PPL70/850PE10	Inner diameter: 70mm Column Body Length: 850mm Frits: Polyethylene 10 μm
PPL100/500PE10	Inner diameter: 100mm Column Body Length: 500mm Frits: Polyethylene 10 µm
PPL100/850PE10	Inner diameter: 100mm Column Body Length: 850mm Frits: Polyethylene 10 µm
PPL140/500PE10	Inner diameter: 140mm Column Body Length: 500mm Frits: Polyethylene 10 μm
PPL140/850PE10	Inner diameter: 140mm Column Body Length: 850mm Frits: Polyethylene 10 μm
PPL200/500PE10	Inner diameter: 200 mm Column Body Length: 500 mm Frits: Polyethylene 10 μm
PPL200/850PE10	Inner diameter: 200mm Column Body Length: 850mm Frits: Polyethylene 10 µm

### **Ordering Guide Column Stand**

Product Code	Description
PPL70-100/StandL	YMC Pilot <sup>PLUS</sup> Column Stand levelled version 70–100 mm ID
PPL70-100/StandW	YMC Pilot <sup>PLUS</sup> Column Stand wheeled version 70–100 mm ID
PPL140-200/StandL	YMC Pilot <sup>PLUS</sup> Column Stand levelled version 140–200 mm ID
PPL140-200/StandW	YMC Pilot <sup>PLUS</sup> Column Stand wheeled version 140–200 mm ID

#### **Regulatory Support**

All wetted parts are in compliance with FDA regulations. Certification and full documentation (BSE/TSE, USP Class VI) are available for validation purposes.





### **Chemical Resistance**

Solvent	Wetted Parts: Borosilicate glass 3.3, FEP, PE, PTFE, PEEK, 75 Fluoroprene XP41
Acetone	
Acetonitrile	
Ammonium dihydrogen phosphate	
Cyclohexane	
Dichloromethane	
0.1 M EDTA (3 %)	
1 M Acetic acid (6 %)	
Ethanol	
Ethyl acetate	
n-hexane	
Isopropanol	
Methanol	
2 M NaOH (8 %)	
1 M HCI (4 %)	
8 M Urea (36 %)	
1 M NaCl	
$0.5 \mathrm{M} \mathrm{Na}_2 \mathrm{SO}_4$	

Not resistant
Limited resistant
Resistant

If your solvent is not listed, please contact us for chemical resistance check.

**Note:** The resistance is based on the resistance of each wetted part. If one part is limited or not resistant, the whole column is marked with this characteristic as this part is critical.

For all columns, where the combination of the wetted parts varies from the above listed ones, the chemical resistance can vary, too. Therefore, please contact us for assistance regarding the chemical resistance.

### **Laboratory Services**

#### Save time and choose a packed column

If you are working on a tight schedule or you do not have sufficient experience in column packing here is a solution!

Rely on the experience of YMC and ask for a packed ECO or ECO<sup>PLUS</sup> column. Our knowledge of packing is your benefit!

#### Our services include packing of

• ECO and ECOPLUS columns

control for the glass columns.

Depending on your required bed length, you can choose a column from our portfolio. If you can't find a suitable standard product, we will gladly discuss the options of a customised column with you.

New glass columns and refill of your used ECO or ECO<sup>PLUS</sup> column
A second option for purchasing new column hardware is to use the option of our refill service if you already have a ECO or ECO<sup>PLUS</sup> column. This service includes changing of frits and a quality

#### • Stationary phases from YMC as well as from other suppliers

If your method is restricted to a certain stationary phase, we pack your column according to your needs, using stationary phases made by YMC or any other supplier.



#### How it works:

### **Training and Seminars**

#### **Glass Column Packing – Laboratory Scale and Pilot Columns**

This training will enable you to pack laboratory and process scale columns – using theory as well as practical experience. Different packing methods and procedures for preparing the packing process will be discussed. In the hands-on part of the training, you will pack a column yourself in our application laboratory. Helpful tips for troubleshooting and method optimisation will complement the seminar.



#### **Contents and Learning Objectives**

- How to achieve your packed column packing methods you can use
- Basics of preparation
- Hands-on experience all steps you require for packing your column
- How you determine column efficiency
- Troubleshooting what you can learn from column performance evaluation results


#### **Target group**

Glass column users with alternative qualifications (laboratory assistants, technicians, engineers, chemists)


You can find actual dates for seminars in our seminar flyer at **www.ymc.eu** or you can contact us directly:

Phone: +49 2064 427-0 Fax: +49 2064 427-222 Email: info@ymc.eu


### Please inquire for the corresponding catalogues



YMC Glass Columns For Laboratory Scale Applications ECO and ECO<sup>PLUS</sup> glass columns for laboratory scale applications from 5 mm to 80 mm inner diameter.



YMC BioPro IEX Resins products are polymeric ion exchange resins for the purification of biological molecules. They represent one part of the three part YMC-Prep portfolio: silica, hybrid silica and polymer media.



Hybrid silica phase, stable between pH 2.0–10.0 Available with C18 and C8 bonding.

For help in selecting your laboratory or pilot scale glass column, please fill in this questionnaire and send a scan to **info@ymc.eu**.

Questionnaire for YMC Glass columns		
1. Inner diameter (mm):		
2. Minimum bed length (mm):		
3. Maximum bed length (mm):		
4. Bed volume (mL):		
5. Maximum pressure (bar):		
6. Biocompatibility:	yes	no
7. Packing material:		
8. Particle size of packing material:		
9. Solvents:		
10. Heating/cooling jacket:	yes	no
11. Quotation for packing adapter required:	yes	no
12. Regulatory requirements:		

#### Your local distributor:

Schöttmannshof 19 D-46539 Dinslaken Germany Phone +49(0)2064427-0, Fax +49(0)2064427-222 www.ymc.eu

YMC Schweiz GmbH Im Wasenboden 8 4056 Basel Switzerland Phone +41(0)61 561 80 50, Fax +41(0)61 561 80 59 www.ymc-schweiz.ch

YMC CO., LTD. YMC Karasuma-Gojo Bld. 284 Daigo-cho, Karasuma Nishiiru Gojo-dori Shimogyo-ku, Kyoto 600-8106 Japan Phone +81(0)753424515, Fax +81(0)753424550 www.ymc.co.jp